



Features:

- Fully automatic pressure boosting system
- Speed controlled
- Base plate version
- Membrane pressure vessel approved for drinking water on the pressure side as a control vessel, flow through according to DIN 4807-5, with stopcock and drainage valve
- 3 vertical high-pressure pumps with speed control
- Reliable operation due to hydraulic components made of stainless steel / brass
- Check valve for each pump
- Pressure gauge for pressure indication
- Electronic dry run protection
- Pressure sensor on both sides
- Vibration damping
- Electric motor, protection class IP55, efficiency class IE5 according to IEC 60034-30
- Error message contact per pump

Application:

- Pressure increase
- Pumping of drinking water, process water, cooling water & liquids that do not chemically or mechanically attack the materials

Scope of delivery:

- Pumps with control
- Expansion tank
- Base plate for safe installation
- Discharge side gate valve per pump
- Suction side gate valve per pump
- Suction and pressure side collecting pipe made of stainless steel



Product benefits:

- Energy-efficient operation and constant pressure through speed control of all pumps
- Suitable for drinking water due to production under strict hygienic conditions (German drinking water approval)
- Simple and fast commissioning due to ready-to-connect, pre-assembled and tested system
- Corrosion-resistant due to powder-coated materials and stainless steel
- Operational safety due to built-in dry-running protection
- Avoidance of damage to the piping system in the 3~400
 V version through piping filling function
- Remote monitoring of the plant through connection to building control system

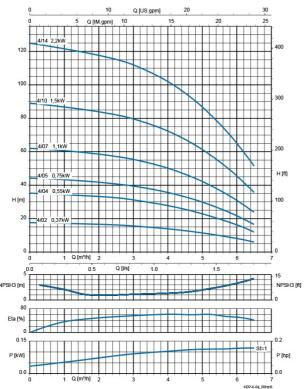
Technical data:

Art.no.	U [V]	P ₁ [W]	In [A]	n [min-1]	Qmax [m³/h]	Hmax [m]	PO	L [mm]	W [mm]	H [mm]	Weight [kg]
21948	400	370	1,3	2900	6,5	17	G11/2	855	655	1040	133





Characteristics:

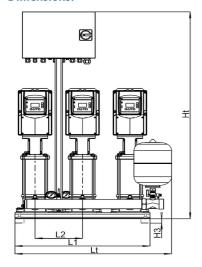


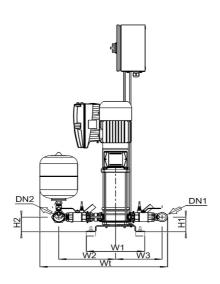
Materials:

Seal motor:	mechanical seal
Material pump housing:	stainless steel 1.4308



Dimensions:





os(s) T	Туре	Stages	DN 1	DN 2	L1 [mm]	L2 [mm]	Lt [mm]	H1 [mm]	H2 [mm]	Ht [mm]	W1 [mm]	W2 [mm]	W3 [mm]	Wt [mm]
0	02	05	G 1 1/2	G 1 1/2	740	260	855	95	95	1040	320	291	235	655
0	02	08	G 1 1/2	G 1 1/2	740	260	855	95	95	1340	320	291	235	655
0	02	10	G 1 1/2	G 1 1/2	740	260	855	95	95	1340	320	291	235	655
o	02	14	G 1 1/2	G 1 1/2	740	260	855	95	95	1340	320	291	235	655
	04	02	G 1 1/2	G 1 1/2	740	260	855	95	95	1040	320	291	235	655
	04	04	G 1 1/2	G 1 1/2	740	260	855	95	95	1040	320	291	235	655
0	04	05	G 1 1/2	G 1 1/2	740	260	855	95	95	1040	320	291	235	655
0	04	07	G 1 1/2	G 1 1/2	740	260	855	95	95	1340	320	291	235	655
0	04	10	G 1 1/2	G 1 1/2	740	260	855	95	95	1340	320	291	235	655
0	04	14	G 1 1/2	G 1 1/2	740	260	855	95	95	1340	320	291	235	655
0	06	02	G 2	G 2	740	260	855	95	95	1040	320	311	255	701
О	06	03	G 2	G 2	740	260	855	95	95	1340	320	311	255	701
0	06	05	G 2	G 2	740	260	855	95	95	1340	320	311	255	701
0	06	07	G 2	G 2	740	260	855	95	95	1340	320	311	255	701
0	06	10	G 2	G 2	740	260	855	95	95	1340	320	311	255	701
0	06	14	G 2	G 2	740	260	855	95	95	1340	320	311	255	701
1	10	02	G 2	G 2	980	340	1080	125	125	1040	360	373	297	805
	10	03	G 2	G 2	980	340	1080	125	125	1340	360	373	297	805
	10	04	G 2	G 2	980	340	1080	125	125	1340	360	373	297	805
	10	06	G 2	G 2	980	340	1080	125	125	1340	360	373	297	805
	10	08	G 2	G 2	980	340	1080	125	125	1340	360	373	297	805
1	10	11	G 2	G 2	980	340	1080	125	125	1340	360	373	297	805
			101111 B11111	1 1 1 1 1 1 1 1 1 1 1 1 1 1 1 1 1 1 1										
	15	02	NW65 PN 16	NW65 PN 16	980	340	1055	125	125	1340	360	408	332	938
														938
														938
														938 938
1	15 15 15 15	03 04 06 08	NW65 PN 16 NW65 PN 16 NW65 PN 16 NW65 PN 16	NW65 PN 16 NW65 PN 16 NW65 PN 16 NW65 PN 16	980 980 980 980	340 340 340 340	1055 1055 1055 1055	125 125 125 125	125 125 125 125	1340 1340 1340 1340	360 360 360 360	408 408 408 408		332 332 332 332